



- RoHS compliant
- Toroidal construction
- Up to 7.6A loc
- Inductance range from 10µH to 1.0mH
- Low EMI
- UL 94V-0 packaging materials
- Low DC resistance

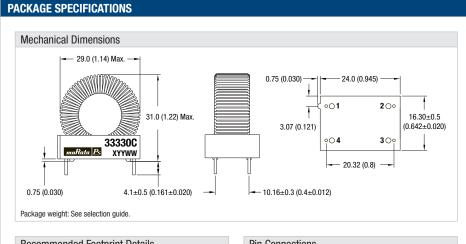
PRODUCT OVERVIEW


The 3300 series is a range of through-hole power inductors. Due to the toroidal construction, they exhibit a very low EMI as stray flux is kept to a minimum. Typical applications include switching regulators, and power line filtering.

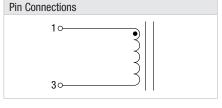
SELECTION GUIDE								
Order Code	Inductance, L	DC Current ²	DC Resistance	Q @ f MHz		SRF	Package Weight	
Order Code	±15%	Max.	Max.	Nom.		Тур.	Тур.	
	μН	Α	mΩ	Q	f	MHz	g	
33100C	10	7.60	20	3.4	1.0	68	20.8	
33150C	15	6.20	27	3.3	1.0	49	21.3	
33220C	22	5.10	33	3.4	1.0	37	21.5	
33330C	33	4.20	40	3.5	1.0	24	22.0	
33470C	47	3.50	48	3.4	1.0	17	22.5	
33680C	68	2.90	57	3.5	1.0	16	22.9	
33101C	100	2.40	70	3.9	8.0	9.7	23.7	
33151C	150	2.00	84	3.8	8.0	7.2	24.9	
33221C	220	1.60	102	3.2	8.0	2.0	26.1	
33331C	330	1.30	126	3.4	8.0	1.9	27.8	
33471C	470	1.10	152	2.6	8.0	1.4	29.5	
33681C	680	0.92	183	0.64	8.0	0.9	31.5	
33102C	1000	0.76	221	0.85	0.8	0.7	34.0	

ABSOLUTE MAXIMUM RATINGS	
Operating temperature range	-40°C to 125°C
Storage temperature range	-40°C to 125°C

SOLDERING INFORMATION ¹	
Peak wave solder temperature	260°C
Pin finish	Tin







Packaging

Supplied in trays (40 pieces per tray)

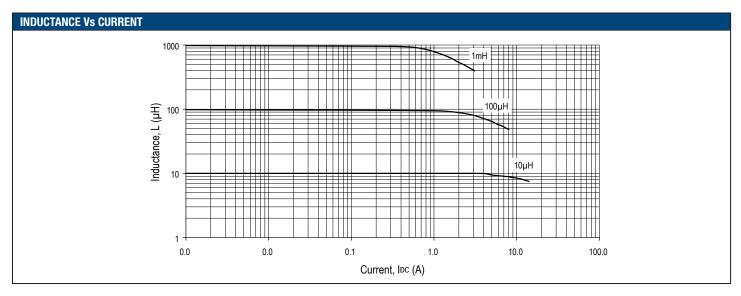


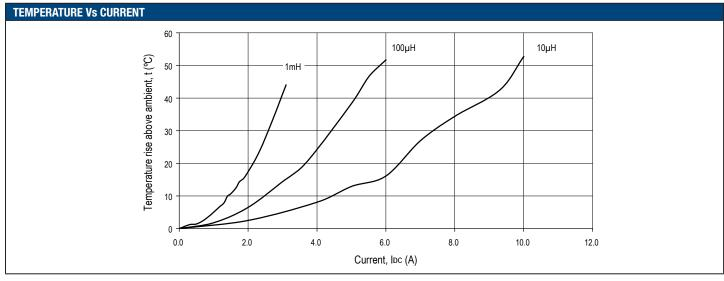


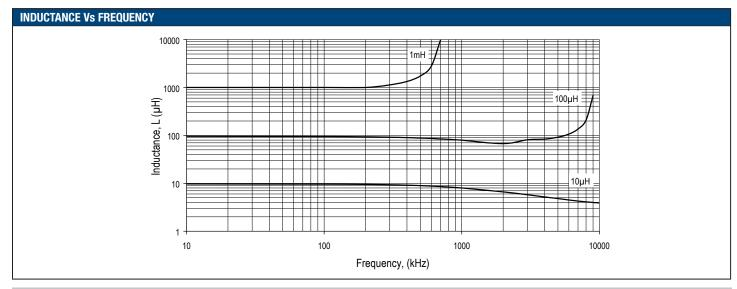
Specifications typical at $T_{\Delta} = 25^{\circ}C$

- 1 For further information, please visit www.murata-ps.com/rohs
- 2 The maximum DC current is the value at which the inductance falls to 75% of its nominal value or when its temperature rise reaches 40°C, whichever is sooner.

Vertical Mount Toroidal Inductors









3300 Series

Vertical Mount Toroidal Inductors

Murata Power Solutions, Inc.
11 Cabot Boulevard, Mansfield, MA 02048-1151 U.S.A. ISO 9001 and 14001 REGISTERED

Murata Power Solutions, Inc. makes no representation that the use of its products in the circuits described herein, or the use of other technical information contained herein, will not infringe upon existing or future patent rights. The descriptions contained herein do not imply the granting of licenses to make, use, or sell equipment constructed in accordance therewith. Specifications are given by the understanding the contained herein the product of the product of