

# APB3025SEKCGKC-F01

3.0 x 2.5 mm Surface Mount LED Lamp



## DESCRIPTIONS

- The Super Bright Orange device is made with AlGaInP (on GaAs substrate) light emitting diode chip
- . The Green source color devices are made with AIGaInP on GaAs substrate Light Emitting Diode
- · Electrostatic discharge and power surge could damage the LEDs
- · It is recommended to use a wrist band or anti-electrostatic glove when handling the LEDs
- · All devices, equipments and machineries must be electrically grounded

### **FEATURES**

- 3.0 mm x 2.5 mm SMD LED, 1.1 mm thickness
- Bi -color, low power consumption
- Wide viewing angle
- · Ideal for backlight and indicator
- Package: 2000 pcs / reel
- Moisture sensitivity level: 3
- RoHS compliant

## **APPLICATIONS**

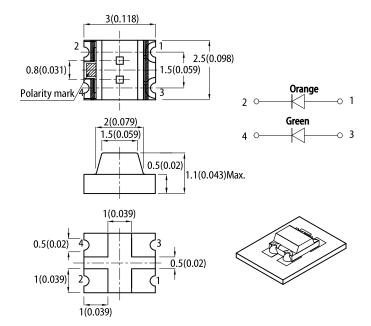
- Backlight
- Status indicator
- Home and smart appliances
- · Wearable and portable devices
- Healthcare applications

#### **ATTENTION**

Observe precautions for handling electrostatic discharge sensitive devices

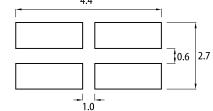


## PACKAGE DIMENSIONS



#### **RECOMMENDED SOLDERING PATTERN**

(units : mm; tolerance :  $\pm 0.1$ )



Notes

1. All dimensions are in millimeters (inches)

Tolerance is ±0.2(0.008") unless otherwise noted.
The specifications, characteristics and technical data described in the datasheet are subject to

change without prior notice. The device has a single mounting surface. The device must be mounted according to the specifications 4.

#### SELECTION GUIDE

| Part Number        | Emitting Color<br>(Material)     | Lens Type   | lv (mcd) @ 20mA <sup>[2]</sup> |      | Viewing Angle <sup>[1]</sup> |  |
|--------------------|----------------------------------|-------------|--------------------------------|------|------------------------------|--|
|                    |                                  |             | Min.                           | Тур. | 201/2                        |  |
| APB3025SEKCGKC-F01 | Super Bright Orange<br>(AlGaInP) | Water Clear | 120                            | 300  |                              |  |
|                    |                                  |             | *80                            | *180 | 400 <sup>°</sup>             |  |
|                    | Green (AlGaInP)                  |             | 20                             | 60   | 160°                         |  |
|                    |                                  |             | *20                            | *60  |                              |  |

- 1. 01/2 is the angle from optical centerline where the luminous intensity is 1/2 of the optical peak value 2. Luminous intensity / luminous flux: +/-15%.
- Luminous intensity value is traceable to CIE127-2007 standards.

# **Kingbright**

### ELECTRICAL / OPTICAL CHARACTERISTICS at T<sub>A</sub>=25°C

| Parameter  | Symbol                         | Emitting Color               | Value      |            | Unit |
|--|--------------------------------|------------------------------|------------|------------|------|
|  |                                |                              | Тур.       | Max.       |      |
| Wavelength at Peak Emission $I_F$ = 20mA                       | $\lambda_{peak}$               | Super Bright Orange<br>Green | 610<br>574 | -          | nm   |
| Dominant Wavelength I <sub>F</sub> = 20mA                      | $\lambda_{dom}$ <sup>[1]</sup> | Super Bright Orange<br>Green | 605<br>570 | -          | nm   |
| Spectral Bandwidth at 50% $\Phi$ REL MAX I <sub>F</sub> = 20mA | Δλ                             | Super Bright Orange<br>Green | 29<br>20   | -          | nm   |
| Capacitance  | С                              | Super Bright Orange<br>Green | 15<br>15   | -          | pF   |
| Forward Voltage $I_F = 20 \text{mA}$                           | V <sub>F</sub> <sup>[2]</sup>  | Super Bright Orange<br>Green | 2.1<br>2.1 | 2.5<br>2.5 | V    |
| Reverse Current (V <sub>R</sub> = 5V)                          | I <sub>R</sub>                 | Super Bright Orange<br>Green | -          | 10<br>10   | uA   |

Notes:

The dominant wavelength (λd) above is the setup value of the sorting machine. (Tolerance λd : ±1nm.)
Forward voltage: ±0.1V.
Wavelength value is traceable to CIE127-2007 standards.
Excess driving current and / or operating temperature higher than recommended conditions may result in severe light degradation or premature failure.

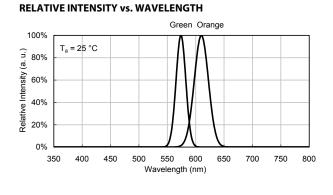
# ABSOLUTE MAXIMUM RATINGS at T<sub>A</sub>=25°C

| Parameter                               | Symbol                         | Va                  | Unit  |    |
|---|--------------------------------|---------------------|-------|----|
| ·                                       |                                | Super Bright Orange | Green |    |
| Power Dissipation                       | P <sub>D</sub>                 | 75                  | 75    | mW |
| Reverse Voltage                         | V <sub>R</sub>                 | 5                   | 5     | V  |
| Junction Temperature                    | TJ                             | 115                 | 115   | °C |
| Operating Temperature                   | T <sub>op</sub>                | -40 T               | °C    |    |
| Storage Temperature                     | T <sub>stg</sub>               | -40 To +85          |       | °C |
| DC Forward Current                      | I <sub>F</sub>                 | 30                  | 30    | mA |
| Peak Forward Current                    | I <sub>FM</sub> <sup>[1]</sup> | 195                 | 150   | mA |
| Electrostatic Discharge Threshold (HBM) | -                              | 3000                | 3000  | V  |

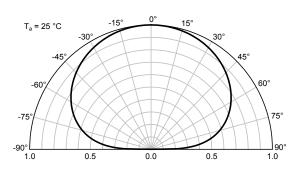
Notes: 1. 1/10 Duty Cycle, 0.1ms Pulse Width. 2. Relative humidity levels maintained between 40% and 60% in production area are recommended to avoid the build-up of static electricity – Ref JEDEC/JESD625-A and JEDEC/J-STD-033.

# **Kingbright**

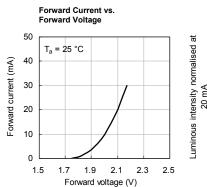
### **TECHNICAL DATA**

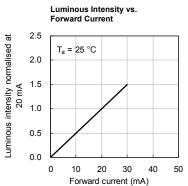


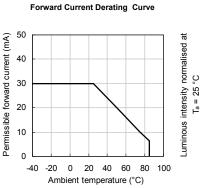
#### SPATIAL DISTRIBUTION



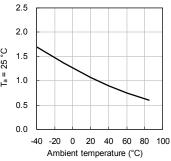
#### **SUPER BRIGHT ORANGE**

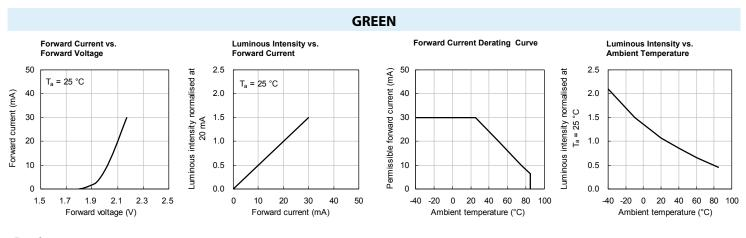












# **Kingbright**

# APB3025SEKCGKC-F01

0.229±0.1

1.27±0.1

12±0.5

**φ60** 

3.35±0.1

2 4

Ì

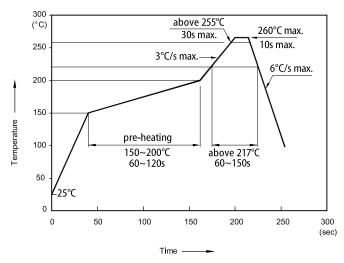
\$1.5±0.1

φ1Typ.

R6.5±0.1

#### **TECHNICAL DATA**

#### **REFLOW SOLDERING PROFILE for LEAD-FREE SMD PROCESS**

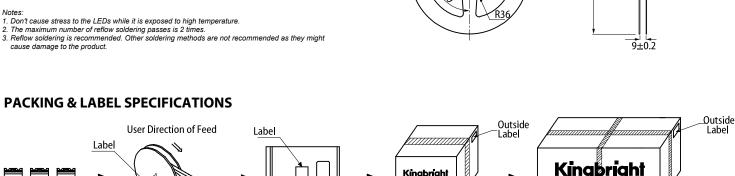



#### Notes

... . . ...

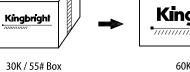
cause damage to the product

### **PACKING & LABEL SPECIFICATIONS**





1 Reel / Bag



TAPE SPECIFICATIONS (units : mm)

1.75±0.1

3.5±0.1

2.82±0.1

**REEL DIMENSION** (units : mm)

8+0.3 1

18<u>+</u>0.

<u>4±0.1</u>

<u>2±</u>0.1

A-A Section

TAPE

4±0.1

60K / 56# Box

φ178±1 φ56

#### **PRECAUTIONARY NOTES**

- The information included in this document reflects representative usage scenarios and is intended for technical reference only.
- The part number, type, and specifications mentioned in this document are subject to future change and improvement without notice. Before production usage customer should refer to the latest datasheet for the updated specifications. 2
- 3. When using the products referenced in this document, please make sure the product is being operated within the environmental and electrical limits specified in the datasheet. If customer usage exceeds the specified limits. Kingbright will not be responsible for any subsequent issues. The information in this document applies to typical usage in consumer electronics applications. If customer's application has special reliability requirements or have life-threatening
- 4 The contents and information of this document may not be reproduced or re-transmitted without permission by Kingbright. All design applications should refer to Kingbright application notes available at <u>http://www.KingbrightUSA.com/Application</u> 5
- 6